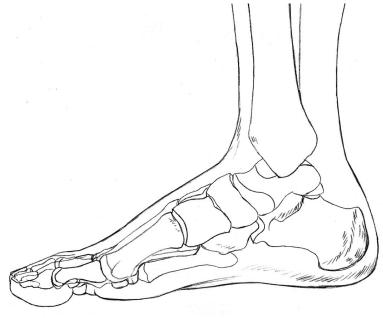
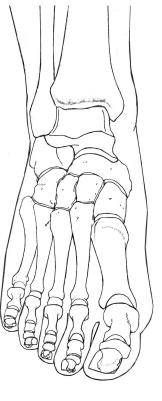
Handout Courtesy of www.footEducation.com@

Foot Diagram: Bones of the Foot

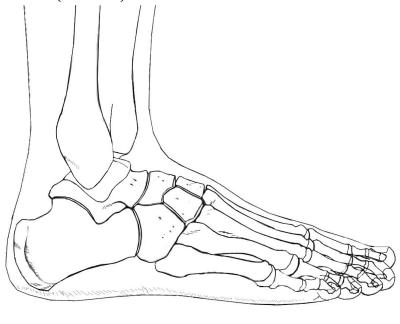




Anterior View



Outside (Lateral) View



Plantar View



The information contained in this handout is copyrighted by **www.footEducation.com**. It may be reproduced in small quantities for non commercial educational purposes. This information is provided only for general education. It is not intended to provide specific medical advice.